

Cambridge	
International	
AS & A Level	

Cambridge International Examinations

Cambridge International Advanced Subsidiary and Advanced Level

Paner 4 A Level Structured Questions	October/November 2016
CHEMISTRY	9701/42
CENTRE NUMBER	CANDIDATE NUMBER
CANDIDATE NAME	

2 hours

Candidates answer on the Question Paper.

Additional Materials: Data Booklet

READ THESE INSTRUCTIONS FIRST

Write your Centre number, candidate number and name on all the work you hand in.

Write in dark blue or black pen.

You may use an HB pencil for any diagrams or graphs.

Do not use staples, paper clips, glue or correction fluid.

DO **NOT** WRITE IN ANY BARCODES.

Answer **all** questions.

Electronic calculators may be used.

You may lose marks if you do not show your working or if you do not use appropriate units.

A Data Booklet is provided.

At the end of the examination, fasten all your work securely together.

The number of marks is given in brackets [] at the end of each question or part question.

This document consists of **18** printed pages and **2** blank pages.



Answer **all** the questions in the spaces provided.

Transitio	on elements are impor	tant metals because of the	ir characteristic properties	3 .
(a) Def	ine what is meant by a	a transition element.		
				[1]
(b) (i)	For each of the follow number of the transition	wing complexes, state the on element present.	co-ordination number ar	nd the oxidation
		co-ordination number	oxidation number	
	[Ni(CN) ₂ (NH ₃) ₂]			
	[CrCl ₂ (H ₂ O) ₄] ⁺			
			<u> </u>	[2]
(iii)	Suggest the structure	of [Ni(CN) ₂ (NH ₃) ₂] and nai	me its shape.	[1]
(c) The	complex ion [Cr(H ₂ O)	agent for this conversion.		[2]
(ii)	State the <i>type of read</i>			[1]

© UCLES 2016 9701/42/O/N/16

1

(d)	The	$e [CrCl_2(H_2O)_4]^+$ complex ion shows stereoisomerism.	
	(i)	Name this type of stereoisomerism.	
			[1]
	(ii)	Draw three-dimensional diagrams to show the two stereoisomers of $[CrCl_2(H_2O)_4]^+$.	

[3]

[Total: 12]

		4	
2		st car air bags contain a capsule of sodium azide, $\mathrm{NaN_3}$. In a crash, the $\mathrm{NaN_3}$ decomposes elements.	into
	(a)	Write an equation for the decomposition of NaN ₃ .	
			[1]
	(b)	Complete the 'dot-and-cross' diagram for the azide ion, N_3^- .	
		Use the following key for the electrons.	
		 electrons from central nitrogen atom electrons from the other two nitrogen atoms added electron(s) responsible for the overall negative charge 	
			[3]
	(c)	Lattice energies are always negative showing that they represent exothermic changes. (i) Explain what is meant by the term <i>lattice energy</i> .	
			[2]
		(ii) Explain why lattice energy represents an exothermic change.	

(iii) Use the following data and any relevant data from the *Data Booklet* to calculate the standard enthalpy change of formation, $\Delta H_{\rm f}^{\rm e}$, of NaN₃(s). Include a sign in your answer. Show all your working.

lattice energy, $\Delta H_{\text{latt}}^{\text{e}}$, of NaN ₃ (s)	–732 kJ mol⁻¹
standard enthalpy change of atomisation, $\Delta H_{\text{at}}^{\Theta}$, of Na(g)	+107 kJ mol ⁻¹
standard enthalpy change, $\Delta H^{\rm e}$, for $1\frac{1}{2}N_2(g) + e^- \rightarrow N_3^-(g)$	+142 kJ mol ⁻¹

	[3]
(iv) The lattice energy, $\Delta H_{\text{latt}}^{\circ}$, of RbN ₃ (s) is $-636 \text{kJ}\text{mol}^{-1}$.	
Suggest why the lattice energy of $NaN_3(s)$, $-732kJmol^{-1}$, is more exothermic than that $RbN_3(s)$.	of
 Total: 1	

Iron	has	atomic number 26.	
(a)	Cor stat		for the iron atom and the iron ion in the +3 oxidation
	•	iron atom	[Ar]
	•	iron ion in the +3 oxidation state	[Ar][2]
(b)		 can act as a homogeneous catalys l iodide ions. 	st in the reaction between peroxodisulfate ions $(S_2O_8^{2-})$
	(i)	What is meant by a homogeneous	catalyst?
			[1]
	(ii)	•	action between $S_2O_8^{\ 2-}(aq)$ and $I^-(aq)$.
((iii)		atalyst, the activation energy for this reaction is high.
			[1]
((iv)	Write two equations to show how $S_2O_8^{2-}(aq)$ ions and $I^-(aq)$ ions.	w Fe ³⁺ (aq) ions can catalyse the reaction between
		equation 1	
		equation 2	ro1
			[2]

© UCLES 2016 9701/42/O/N/16

3

(c)	Iron(III	() oxide can	be reduced to ird	on metal using	g carbon monoxid	e at a tem	perature of 1000) °C.
•	-,	11 0 1 1 (11 1				, oan o o n n n o n o ma	o at a torri	porataro or root	_ \

$$Fe_2O_3(s) + 3CO(g) \rightarrow 2Fe(s) + 3CO_2(g)$$
 $\Delta H^e = -43.6 \text{ kJ mol}^{-1}$

Some relevant standard entropies are given in the table.

substance	Fe ₂ O ₃ (s)	CO(g)	Fe(s)	CO ₂ (g)
S*/JK ⁻¹ mol ⁻¹	+90	+198	+27	+214

(i)	What is meant by the term <i>entropy</i> ?	
		[1
(ii)	Calculate the standard entropy change, ΔS° , for this reaction.	

(iii) Calculate the standard Gibbs free energy change, ΔG° , for this reaction at 25 °C.

	$\Delta G^{\circ} = \dots kJ \text{ mol}^{-1} [2]$
(iv)	Suggest why a temperature of 1000 °C is usually used for this reaction, even though the reaction is spontaneous (feasible) at 25 °C. Explain your answer.
	[1]

[Total: 13]

 $\Delta S^{\theta} = J K^{-1} mol^{-1} [2]$

		0
4	(a)	Explain why compounds of transition elements are usually coloured.
		[3]
	41.	
	(D)	Copper is used to make alloys such as brass. The percentage of copper in a sample of brass can be determined by dissolving the sample in concentrated nitric acid and reacting the mixture with potassium iodide. The resulting solution is then titrated.
		A 1.75 g sample of the brass was dissolved in excess concentrated nitric acid.
		The reaction of the copper metal in the brass with the concentrated nitric acid released a brown gas and formed a green-blue solution.
		(i) Write an equation for this reaction.
		[2]
		The resulting solution was neutralised and made up to 250 cm ³ in a volumetric flask with distilled water

An excess of aqueous potassium iodide was added to a 25.0 cm³ portion of this solution to liberate iodine.

The resulting solution required 22.40 cm³ of 0.100 mol dm⁻³ aqueous sodium thiosulfate solution to react with the iodine produced.

The reactions taking place in this titration are shown.

$$2\mathrm{Cu^{2+}}$$
 + $4\mathrm{I^-}$ \rightarrow $2\mathrm{CuI}$ + $\mathrm{I_2}$

$$I_2 + 2S_2O_3^{2-} \rightarrow 2I^- + S_4O_6^{2-}$$

Calculate the percentage of copper, by mass, in the sample of brass to three significant figures.

% of copper = [4]

[Total: 9]

5	The phosphate buffer system operates in biological cells. The buffer contains dihydrogen phosphate, $H_2PO_4^-$, which acts as a weak acid.
	$H_2PO_4^- + H_2O \rightleftharpoons HPO_4^{2-} + H_3O^+$
	(a) Write an expression for the K of \square DO -

(a) Write an expression for the K_a of $H_2PO_4^-$. $K_{a} =$ [1] **(b) (i)** Explain what is meant by the term *buffer solution*. Write **two** equations to show how a solution containing a mixture of H₂PO₄⁻ and HPO₄²⁻ acts as a buffer. (c) The pH in many living cells is 7.40. $H_2PO_4^- + H_2O \rightleftharpoons HPO_4^{2-} + H_3O^+$ $K_a = 6.31 \times 10^{-8} \,\text{mol dm}^{-3}$ Calculate the value of $[HPO_4^{2-}]/[H_2PO_4^{-}]$ needed to give a pH of 7.40 in the cells.

 $[HPO_4^{2-}]/[H_2PO_4^{-}] = \dots$ [3]

(d) (i) The $H_2PO_4^-$ ion can also act as a base. Write an equation to show H₂PO₄⁻ acting as a base. The HPO₄²⁻ ion can also act as an acid. (ii)

[Total: 10]

Write an equation to show HPO₄²⁻ acting as an acid.

6 Oleocanthal, **Q**, is a natural compound found in olive oil. It has antioxidant and anti-inflammatory properties and is thought to have a protective effect against Alzheimer's disease.

(a) Q shows optical and cis-trans isomerism.

On the structure of **Q** above, **circle** the functional group that shows cis-trans isomerism and indicate with an **asterisk** (*) the chiral carbon atom. [1]

(b) Q can be isolated from olive oil by partitioning between two solvents.

i)	Explain what is meant by the term <i>partition coefficient</i> .

(ii) When 40.0 cm³ of hexane was shaken with 10.0 cm³ of a solution containing 0.25 g of **Q** in 10.0 cm³ of methanol, it was found that 0.060 g of **Q** was extracted into the hexane.

Calculate the partition coefficient, $K_{\text{partition}}$, of **Q** between hexane and methanol.

$$K_{\text{partition}} = \dots [2]$$

(c) Complete the following table to show the structures of the products formed when **Q** reacts with the three reagents.

reagent	structure of product(s)	type of reaction
excess Br ₂ (aq)		
NaBH₄		
excess hot NaOH(aq)		
	a sample of Q synthesised in a laboratory was compar was found that the therapeutic activity of the synthetic s	

oil, it was found that the therapeutic activity of the synthetic sample was lower.

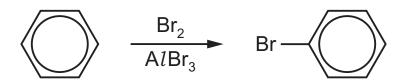
Suggest a reason for this.

[1]

[Total: 12]

BLANK PAGE

7 (a) Bromobenzene can be prepared from benzene as shown.



(i) Name the mechanism of this reaction.

.....[1]

(ii) Draw the mechanism of this reaction. Include all relevant curly arrows, any dipoles and charges.

[4]

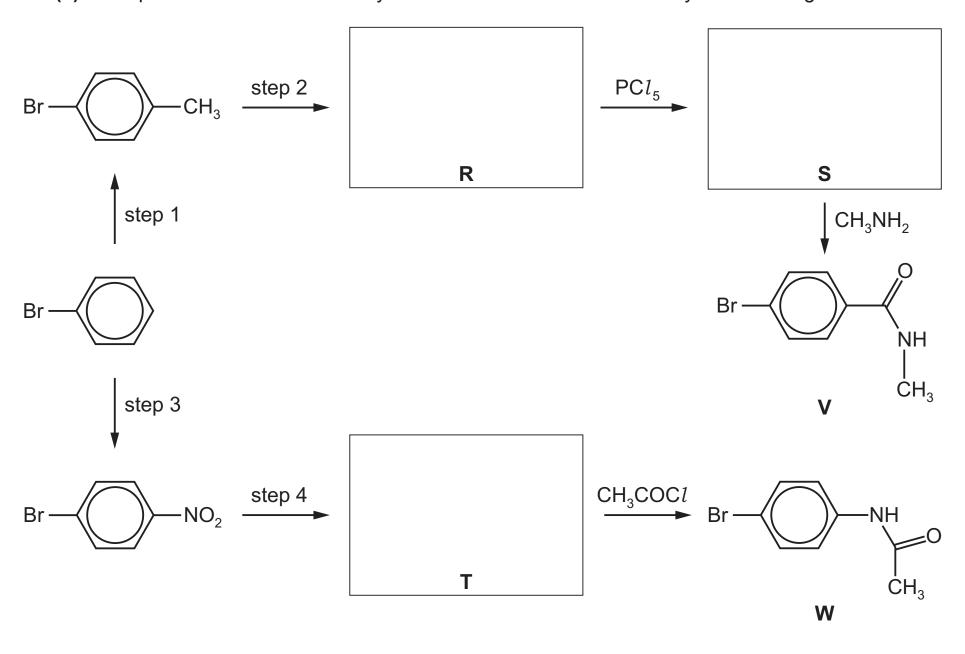
(b) Two isomeric aromatic compounds, **V** and **W**, each contain three functional groups, two of which are shown in the table.

Complete the table with the other functional groups present in ${\bf V}$ and ${\bf W}$.

substance	functional groups present		
V	bromo group	aryl (benzene) group	
w	bromo group	aryl (benzene) group	

[1]

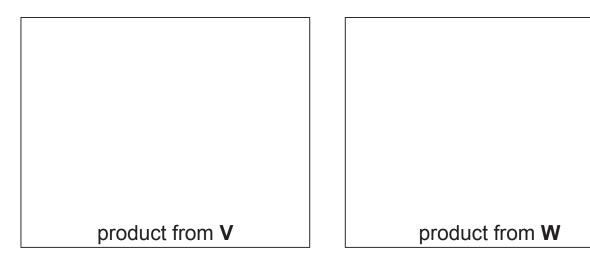
(c) Compounds V and W can be synthesised from bromobenzene by the following routes.



i) Suggest reagents for each of the steps 1–4.

step 1	 	
step 2	 	
step 3	 	
step 4	 	
		[4]

- (ii) Deduce structures for **R**, **S** and **T** and draw their structural formulae in the boxes. [3]
- (d) (i) Draw the structures of the two organic products from the reaction of $\bf V$ and $\bf W$ with ${\rm LiA} l{\rm H}_4$.



[2]

(ii)) Name the <i>type of reaction</i> occurring between LiA <i>l</i>	H₄ and V or W .	
			[1
(e) V a	and W can be hydrolysed using hot $HCl(aq)$.		
(i)) Draw the structures of the two organic products of	the hydrolysis of W .	
Br—	NH O HCl(aq) heat	+	
	W		[2
(ii)) The products formed from the hydrolysis of W a precipitate, X , is formed on hydrolysing V .	re soluble in aqueous acid, v	vhereas a
	Draw the structure of compound X .		
	X		[1]
(iii)) Suggest why X is insoluble in water.		ני
			[1]

8 Compound **F** is a carboxylic acid.

(a) Compound F contains 31.4% oxygen by mass and its mass spectrum has a molecular ion peak at m/e = 102.

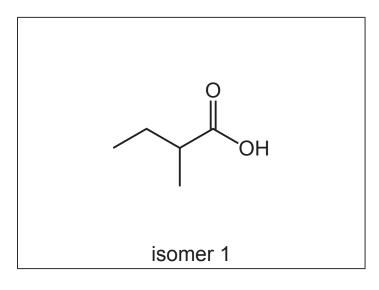
Use all of this information to show that the molecular formula of compound ${\bf F}$ is ${\bf C_5H_{10}O_2}$. Show all your working.

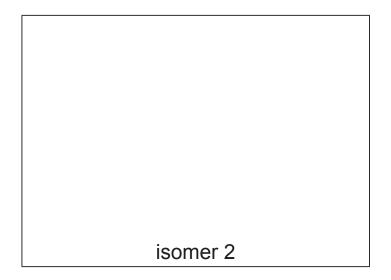
[1]

(b) There are **four** possible structural isomers of $C_5H_{10}O_2$ that are carboxylic acids.

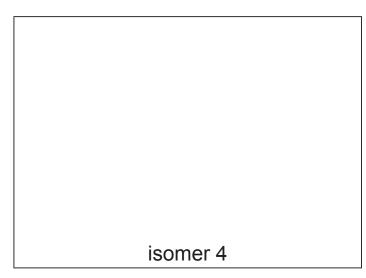
(i) The first isomer has been drawn.

Draw the skeletal formulae of the three other structural isomers.





isomer 3

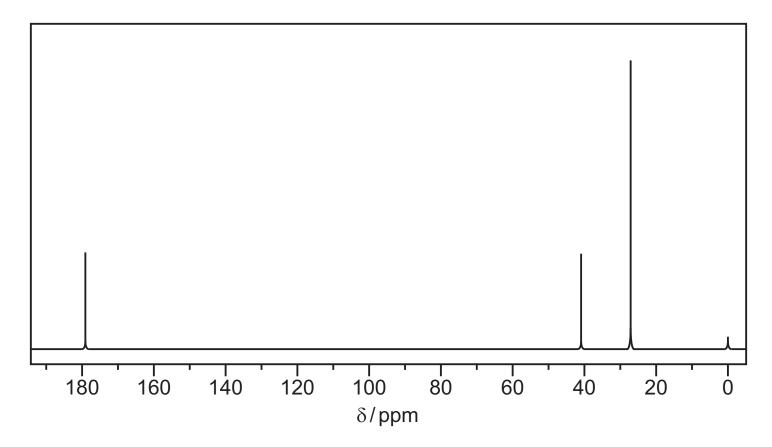


[2]

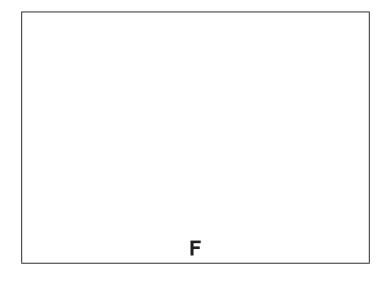
(ii) State the systematic name of isomer 1.

.....[1]

(c) **F** is one of the four structural isomers in (b)(i). A carbon-13 NMR spectrum of **F** is shown.



(i) Use the spectrum to identify isomer **F**. Draw its structure in the box below.



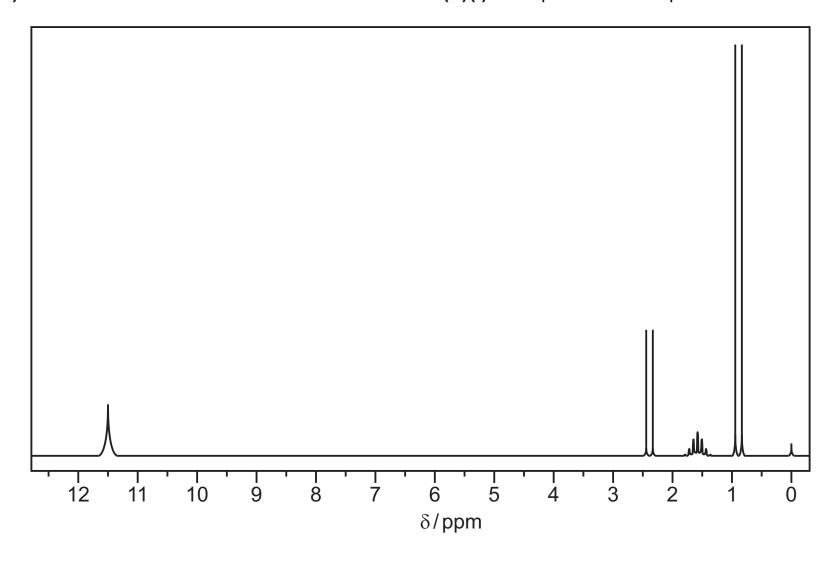
[1]

(ii) Use the *Data Booklet* and your knowledge of carbon-13 NMR spectroscopy to identify the environments and hybridisations of the carbon atoms responsible for each of the three absorptions.

δ/ppm	environment of the carbon atom	hybridisation of the carbon atom
27		
41		
179		

[2]

(d) **G** is another of the four structural isomers in (b)(i). The proton NMR spectrum of **G** is shown.



(i) Use the Data Booklet and the spectrum to complete the table below.

The actual chemical shifts for the four absorptions in ${\bf G}$ and the splitting pattern at δ = 1.6 ppm have been added for you.

δ/ppm	type of proton	number of protons	splitting pattern
0.9			
1.6			multiplet
2.4			
11.5			

[4]

(ii) Deduce which isomer is **G** and draw its structure in the box.



[1]

(e)	Name or give the formula of a suitable solvent for obtaining a proton NMR spectrum.			
	[1			
	[Total: 13			

BLANK PAGE

Permission to reproduce items where third-party owned material protected by copyright is included has been sought and cleared where possible. Every reasonable effort has been made by the publisher (UCLES) to trace copyright holders, but if any items requiring clearance have unwittingly been included, the publisher will be pleased to make amends at the earliest possible opportunity.

To avoid the issue of disclosure of answer-related information to candidates, all copyright acknowledgements are reproduced online in the Cambridge International Examinations Copyright Acknowledgements Booklet. This is produced for each series of examinations and is freely available to download at www.cie.org.uk after the live examination series.

Cambridge International Examinations is part of the Cambridge Assessment Group. Cambridge Assessment is the brand name of University of Cambridge Local Examinations Syndicate (UCLES), which is itself a department of the University of Cambridge.